iCON 60

Stylish large bathroom, utility room and kitchen ventilation





KEY FEATURES

- Mixed flow fan
- Flow rate up to 280 m³/h
- Recess or surface mounting
- Different colour covers available
- Perfect for longer duct runs
- Unique iris shutter, prevents backdraughts, operates silently
- Interchangeable control modules match fan to installation requirements
- Circular design, no squaring up
- IPX4 rating
- Complies with Building Regulations
- 3 year warranty

iCON 60

iCON 60 is the largest, most powerful fan in the range. It is suitable for recessed or surface mounting in walls or ceilings and is highly efficient in domestic kitchens, large bathrooms and utility rooms.

iCON 60 is designed to provide ventilation levels that comply with the latest Building Regulations.

The iCON fan is an efficient, stylish and unique ventilation solution for the modern home. The shutter design makes switching on and off almost silent and helps reduce external noise ingress. The slim profile and iris shutter of the iCON make it a fan which will blend discreetly into any setting.







MODULES

See module functionality page							
72573602	PCM	Pull cord					
72612601	ТМ	Timer					
72675702	DTM	Delayed timer with pull cord					
72687103	HTM	Humidity timer with pull cord					
72687104	PRTM	Motion sensor timer					
72687102	PRHTM	Motion sensor with humidity timer					
72675703	2SHM	2 speed humidity with pull cord boost					







TECHNICAL DATA

Specification	iCON 60				
Air flow [m³/h / l/s]	280 / 78				
Fan type	mixed flow				
Mounting position	wall / ceiling				
Sound pressure @ 3 m [dB(A)]	41.6				
Power [W]	66.3				
Building regulations	compliant				
Duct diameter [mm]	150				
Supply voltage	230 V / 1ph / 50 Hz				
Ingress protection rating	IPX4				
Max ambient temperature [°C]	40				
Weight [kg]	1.97				
Dimensions H x W x D [mm]	280 x 280 x 165				
Part number	72591701				

COVERS

52634510	Silver
52634511	Sandstone
52634509	Anthracite





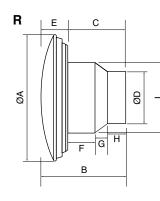


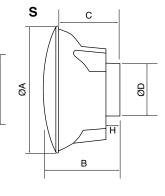
Silver

Sandstone

Anthracite

DIMENSIONS (mm)



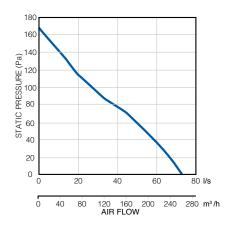


R = Recessed without skirt

S = Surface mounted with skirt

Model	Α	В	С	D	E	F	G	Н	1
iCON 60 R	280	165	110	148	55	38	20	52	177
iCON 60 S	280	165	80	148	-	-	-	46	-

PERFORMANCE



CONTROLS AND ACCESSORIES

A range of accessories including flexible and rigid ducting kits, controls, switches and grilles are available.

See accessories section for more details.

Call: 01494 525252



Airflow Developments Limited Aidelle House, Lancaster Road, Cressex Business Park, High Wycombe, Buckinghamshire, United Kingdom, HP12 3QP

E-mail: info@airflow.com Telephone: +44 (0) 1494 525252

airflow.com

Visit: airflow.com

80000798 - Issue 2 07/18 © Airflow Developments Limited. Airflow Developments Limited reserve the right, in the interests of continuous development, to alter specifications without prior notice. All orders are accepted subject to our conditions of sale which are available on request

⊽ **()**

